

Report

Penalties and measures imposed under the UCITS Directive in 2022







Table of Contents

1	Exe	ecutive Summary	4
2	Bad	ckground and relevant regulatory framework for reporting on UCITS sanctio	าร5
3	Info	ormation on the aggregated penalties and measures imposed	5
4	Gui	idance for the interpretation of reported penalties and measures	6
5	Sar	nctions imposed by NCAs	8
	5.1	Overview of the penalties and measures imposed in 2022	8
	5.2	Overview penalties and measures imposed during 2022 by NCAs' Membe	r States
	(split	by UCITS Chapter)	
6	` •		9
6	` •	by UCITS Chapter)	9 14
6	Ge	by UCITS Chapter)neral observations on the use of the sanctioning tool by NCAs	9 14 14
6	Ge 6.1	by UCITS Chapter)neral observations on the use of the sanctioning tool by NCAs	9 14 14 19



1 Executive Summary

Reasons for publication

ESMA is required to publish an annual report with aggregated information on all penalties and measures imposed by National Competent Authorities (NCAs) pursuant to the UCITS Directive. This report contains information on the penalties and measures imposed by NCAs from 1 January 2022 to 31 December 2022.

Contents

Overall, nine NCAs imposed a total of 38 penalties; the total aggregated value of financial penalties imposed amounted to over 97 million Euro, with an amount of over 95 million Euro imposed by a single NCA. Seven NCAs imposed a total of 18 measures. 16 NCAs did not impose any sanction (penalty or measure) during the reference period.

Broadly, the data gathered under the sanction reports published so far² keeps evidencing that the sanctioning powers are not equally used among NCAs. More specifically, the pattern evidenced throughout the years shows that, besides a limited number of NCAs issuing an increasing number/amount of sanctions³, the level of sanctions issued at national level remains stable and generally low, in particular when it comes to penalties.⁴

Work will continue in the future (including by issuing the annual iterations of this report) to promote further convergence in the use of sanctioning powers by NCAs across the EU.

Next Steps

The information reported to ESMA and included in this report will inform ESMA's ongoing work aimed at fostering supervisory convergence in the application of the UCITS Directive and contribute to ESMA's goal to develop a common EU outcome-focused supervisory and enforcement culture. An annual report will continue to be issued for the future reporting periods.

Further detailed information on public sanctions and measures issued by national competent authorities can be found on the ESMA register available on the ESMA website.

¹ The AMF issued 5 penalties for a total amount of EUR 95,570,000.

² This is the sixth report published by ESMA concerning penalties and measures issued under the UCITS Directive. The UCITS sanctions reports published so far cover the reporting periods 2016-2021. ESMA previously published the AIFMD sanction reports for the reporting periods 2013-2021. The 2022 AIFMD sanction report was published concurrently with this report and is also available on the ESMA website. Sanctions report published by ESMA are available in the fund management page of the ESMA website, available at the following link: Fund Management (europa.eu).

³ As shown by Section 6.1 of this report, in the reporting period 2016-2022, the AMF issued 94% of the total amount of financial penalties (for a total amount of over 174 million Euro).

For further information on the use of the sanctioning tool at national level, please refer to Section 6 of this report.



Background and relevant regulatory framework for reporting on UCITS sanctions

- 1. This report is drafted pursuant to Article 99e(1) of the UCITS Directive. 5 According to this article, NCAs shall provide ESMA annually with aggregated information regarding all penalties and measures imposed in accordance with Article 99 of the UCITS Directive.
- 2. Article 99e of the UCITS Directive is implemented by the Commission Implementing Regulation (EU) 2016/12126, which sets out common procedures and forms for submitting the information required.
- 3. According to Article 2 of Commission Implementing Regulation (EU) 2016/1212, NCAs shall provide ESMA with the information referred to in Article 99e(1) of 2009/65/EC of the UCITS Directive by filling in the form set out in Annex I to the Regulation. That information shall refer to all the penalties and measures imposed during the previous calendar year. The form shall be completed electronically and be sent to ESMA no later than 31 March of each year.
- 4. Article 99e(1) of the UCITS Directive provides that ESMA shall publish in an annual report the information regarding all penalties and measures imposed.

3 Information on the aggregated penalties and measures imposed

- 5. This is the sixth report published by ESMA concerning penalties and measures issued under the UCITS Directive.7
- 6. Art. 99(1) of the UCITS Directive provides that "[...] Member States shall lay down rules on administrative sanctions and other administrative measures to be imposed on companies and persons in respect of infringements of national provisions transposing this Directive and shall take all measures necessary to ensure that they are implemented". According to the same provision "Administrative sanctions and other administrative measures shall be effective, proportionate and dissuasive".
- 7. Article 99(6) of the UCITS Directive provides that at least the following administrative penalties and measures may be applied in relation to infringements of Article 99 of the said Directive:

⁵ OJ L 302, 17.11.2009, p. 32. ⁶ OJ L 199, 26.7.2016, p. 6.

⁷ Previous UCITS sanctions report published by ESMA are available in the fund management page of the ESMA website, available at the following link: Fund Management (europa.eu).



- a) a public statement which identifies the person responsible and the nature of the infringement (public statement);
- b) an order requiring the person responsible to cease the conduct and to desist from a repetition of that conduct (cease and desist order);
- c) in the case of a UCITS or a management company, suspension or withdrawal of the authorisation of the UCITS or the management company (suspension or withdrawal of authorisation);
- a temporary or, for repeated serious infringements, a permanent ban against a member of the management body of the management company or investment company or against any other natural person who is held responsible, from exercising management functions in those or in other such companies (temporary or permanent ban from management functions);
- e) pecuniary sanctions for legal and natural persons (financial penalties).
- 8. For the purpose of this report, only the penalties and measures issued under the UCITS Directive have been considered. Any infringement of delegated or implementing acts issued under that Directive or national provisions does not fall within the remit of the report, even where notified to ESMA by an NCA.
- 9. ESMA deems that the 2022 data, read in conjunction with data on sanctions issued in previous years, can provide a useful indication on the use of the sanctioning tool at national level.
- 10. The aggregated information contained in this report reflects the data submitted to ESMA by NCAs.

4 Guidance for the interpretation of reported penalties and measures

- 11. This report should be considered in the context of the following provisions as provided for in Annex I to the Commission Implementing Regulation (EU) 2016/1212.
- 12. If the relevant penalties/measures refer not only to breaches relating to one single article of the UCITS Directive, but also to another article of the UCITS Directive or other provisions (at EU and/or national level), and the relevant amounts cannot be disaggregated per article of the UCITS Directive which was infringed, the mention "AGGREGATED FIGURE" is added to each value in the annexes of this report.

⁸ For the reporting periods 2016-2021 see the UCITS sanctions reports mentioned in the previous footnote.



13. The amount of penalties can be submitted in Euro or in the national currency, where this is different from the Euro. In the latter case, information on the equivalent value in Euro of the total amounts of penalties is provided by NCAs.



Sanctions imposed by NCAs

5.1 Overview of the penalties and measures imposed in 2022

		No		
NCAs' Member	Total nu	mber of:	Total aggregate amount of	sanctions
States	penalties ⁹	measures ¹⁰	financial penalties (EUR)	imposed
Austria	4		34,580	
Belgium		1		
Bulgaria	8		56,242.12	
Croatia		4		
Cyprus				Х
Czech Republic	2		219,77911	
Denmark				Х
Estonia				Х
Finland				Х
France	5		95,570,000	
Germany				Х
Greece				Х
Hungary				Х
Ireland	1		117,600	
Italy				Х
Latvia				Х
Lithuania		1		
Luxembourg	2		167,668	
Malta				X
Netherlands				X
Poland				X
Portugal				X
Romania	12	4	26,317	
Slovenia		1		
Slovakia				X
Spain	3		350,000	
Sweden	1	1	926,016	
Liechtenstein		6		
Norway				Х
Iceland				X
Total	38	18	~ 97,468,422	

8

⁹ As the penalties imposed may cover more than one legislative provision, the total number/amount of penalties disclosed in this Section may not correspond to the sum of the number/amount of penalties disclosed in Section 5.2.

10 As the measures imposed may cover more than one legislative provision, the total number of measures disclosed in this Section

may not correspond to the sum of the number of measures disclosed Section 5.2. ¹¹ Corresponding to CZK 5,300,000.



5.2 Overview penalties and measures imposed during 2022 by NCAs' Member States (split by UCITS Chapter)¹²

UCITS	UCITS	Penalties/	Belgium	Czech	France	Lithuania	Romania	Slovenia
Directive	Article	Measures	Deigiuiii	Republic	Trance	Littiuailia	Komama	Sioveilla
Chapter II		Number of		1				
Authorisation	Art. 5	penalties						
of UCITS	7 11 1. 0	Amount of		EUR				
0.000		penalties		207,339 ¹³				
		Number of					4	
	Art.	penalties						
	7(a)(iii)	Amount of					EUR	
		penalties					6,145*	
	Art.	Number of					1	
	7(1)(b)	measures						
	Art.	Number of				1		
	7(5)(a)	measures				·		
	Art. 10(1)	Number of					4	
		penalties						
		Amount of					EUR	
Chapter III		penalties					6,145*	
Obligations		Number of					1	
regarding		measures						
management	Art.	Number of	1					
companies	12(1)	measures						
		Number of			2			
	Art. 14	penalties						
		Amount of			EUR			
		penalties			270,000*			
	Art.	Number of						1
	14(a)	measures						
		Number of					1	
	Art.	penalties					FUD	
	14(1)	Amount of					EUR	
	(c)(e)	penalties					13,906	
		Number of					1	
		measures						

^{*} AGGREGATED VALUE: the relevant penalties refer not only to breaches relating to the relevant article of Directive 2009/65/EC, but also to other provisions.

¹³ Corresponding to CZK 5,000,000.

¹² NCAs who have not imposed penalties/measures during the period are not reflected in this table.



UCITS	UCITS	Penalties/	Czech	Гионов	Liechtenstein	Luvenskaunn	Curadan
Directive	Article	Measures	Republic	France	Liechtenstein	Luxembourg	Sweden
		Number of		2		2	
	Art. 12	penalties				2	
		Amount of		EUR		EUR 167,688	
		penalties		270,000*		LOIX 107,000	
		Number of					1
		penalties					
Chantar III	Art.	Amount of					EUR
Chapter III Obligations	12(1)(b)	penalties					926,016 ¹⁴ *
regarding		Number of					1
management		measures					
companies		Number of					1
	Art.	penalties Amount of					EUR
	14(1)	penalties					926,016 ¹⁵ *
	(a)(d)(e)	Number of					920,010
	(a)(u)(e)	measures					1
	Art.	Number of					
	14(1)(e)	measures			4		
	()()	Number of	4				
	Art. 22	penalties	1				
		Amount of	EUR				
		penalties	12,440 ¹⁶				
Chapter IV		Number of		1			
Obligations	Art.	penalties					
regarding the	22(3)	Amount of		EUR			
depositary		penalties		500,000*			
	Art.	Number of penalties		1			
	25(2)	Amount of		EUR			
	23(2)	penalties		1,800,000*			
		perianics		1,000,000			
Chapter VII		Number of		1			
Obligations		penalties					
concerning the	Art. 50						
investment		Amount of		EUR			
policies of UCITS		penalties		93,000,000			
00//0		portatios		*			
* ACCRECATED	\/ALLIE: the	rolovant panalti	no refer not only	to brooken role	ating to the relevant ar	tiolo of Directive 2000	VCE/EC but also

^{*} AGGREGATED VALUE: the relevant penalties refer not only to breaches relating to the relevant article of Directive 2009/65/EC, but also to other provisions.

<sup>Corresponding to SEK 10,000,000.
Corresponding to SEK 10,000,000.
Corresponding to CZK 300,000.</sup>



UCITS Directive	UCITS Article	Penalties/ Measures	Bulgaria	Croatia	France	Liechtenstein	Spain
	Art. 50(1)(g)	Number of penalties Amount of					1 EUR
	30(1)(g)	penalties					170,000
	Art.	Number of penalties	1				
	50(2)(a)	Amount of penalties	EUR 20,451.68				
Chapter		Number of penalties			2		1
VII Obligations	Art. 51(1)	Amount of penalties			EUR 93,150,000*		EUR 170,000*
concerning the		Number of measures		4		1	
investment policies of UCITS	Art. 51(2)	Number of penalties			1		
00113		Amount of penalties			EUR 93,000,000*		
	Art.	Number of penalties					1
	51(3)	Amount of penalties					EUR 170,000*
		Number of penalties					1
	Art. 52	Amount of penalties					EUR 10,000

^{*} AGGREGATED VALUE: the relevant penalties refer not only to breaches relating to the relevant article of Directive 2009/65/EC, but also to other provisions.



UCITS	UCITS	Penalties/	Austria	France	Ireland	Liechtenstein	Romania
Directive	Article	Measures					
		Number of	1				2
	Art.	penalties					_
	52(1)	Amount of	EUR				
		penalties	10,400*				
		Number of					2
		measures					
		Number of	1				2
	Art.	penalties	EUR				
Chapter	52(2)	Amount of penalties	10,400*				EUR 505*
VII	32(2)	Number of	10,400				
Obligations		measures					2
concerning the		Number of					
investment	Art.	penalties	1				
policies of	52(3)	Amount of	EUR				
UCITS		penalties	12,880*				
	Art. 56(1)	Number of					
		penalties	1				
		Amount of	EUR				
		penalties	9,200*				
	Art. 56(2)	Number of	117	1			
		penalties					
		Amount of	EUR	EUR			
		penalties	9,200*	93,000,000*			
Chapter		Number of	1				
VIII	Art.	penalties					
Master- feeder	63(3)	Amount of	EUR				
structures		penalties	12,880*				
	Art.	Number of	,			_	
Chanten	68(2)(b)	measures				1	
Chapter	() ()	Number of			_		
IX Obligations	Art.	penalties			1		
concerning	69(1)	Amount of			EUR		
information		penalties			117,600*		
to be		Number of					6
provided to	Art.	penalties					
investors	69(3)	Amount of					EUR
		penalties				a to the relevant art	5,945*

^{*} AGGREGATED VALUE: the relevant penalties refer not only to breaches relating to the relevant article of Directive 2009/65/EC, but also to other provisions.

¹⁷ Letters a), b), c), d).



UCITS	UCITS	Donaltica/					
Directive	Article	Penalties/ Measures	Austria	Bulgaria	France	Ireland	Romania
Directive	Aiticle	Number of					
		penalties				1	
	Art. 72	Amount of				EUR	
	7.11.72	penalties				117,600*	
		Number of				117,000	
	Art. 74	penalties	1				
	Λιι. / -	Amount of	EUR				
		penalties	12,880*				
		Number of	12,000				
	Art. 76	penalties		2			
Chapter IX	Ait. 10	Amount of		EUR			
Obligations		penalties		5,112.92			
concerning information to be		Number of		3,112.32			
provided to	Art.	penalties				1	
investors	78(2)	Amount of				EUR	
	10(2)	penalties				117,600*	
		Number of				117,000	
	Art. 82	penalties	1				
		Amount of	EUR				
			12,880*				
		penalties Number of	12,000				
	Art. 82(2)	penalties		4		1	
		Amount of		EUR		EUR	
		penalties		20,451.68		117,600*	
		Number of		20,451.00		117,000	
	Art. 83	penalties	1		1		
	AIL 03	Amount of	EUR		EUR		
		penalties	2,100*		93,000,000*		
		Number of	2,100		93,000,000		
	Λ t			1			
	Art.	penalties Amount of		EUR			
Chapter X	84(3)	penalties		10,225.84			
General		Number of		10,225.64			
obligations of UCITS	Λ ≈4 O.E				1		
00/10	Art. 85	penalties Amount of			EUR		
		penalties			120,000*		
		Number of			120,000		
	Art. 88	penalties	1				
	AII. 00	Amount of	EUR				
		penalties	2,100*				
Chapter XII		penallies	2,100				
Provisions		Number of					1
concerning the		penalties					
authorities	Art. 99						ELID
responsible for	Ait. 33	Amount of					EUR
authorization		penalties					5,761*
and supervision							

^{*} AGGREGATED VALUE: the relevant penalties refer not only to breaches relating to the relevant article of Directive 2009/65/EC, but also to other provisions.



6 General observations on the use of the sanctioning tool by NCAs

- 14. Broadly, the data gathered under the sanction reports published so far keeps evidencing that the sanctioning powers are not equally used among NCAs and, besides a limited number of NCAs, the number and amount of sanctions issued at national level remains relatively low.
- 15. During the period 2016-2022, no sanctions (penalties or measures) were issued under the UCITS Directive in the following Member States:

Table 1: Member States where no sanctions were issued in 2016-2022

	Member States where no sanctions were issued
2016-2022	Cyprus, Estonia*, Finland, Latvia*, Slovakia, Norway

^{*} Members States where no sanctions were issued under the AIFMD either during the reporting period 2013-2022

6.1 Observations on penalties

16. The below tables provide an overview of aggregated figures on penalties issued under the UCITS Directive during the reporting periods 2016-2022:

Table 2: global overview of penalties issued by NCAs under the UCITS Directive in 2016-2022

	Number of NCAs which issued penalties	Total number of penalties	Total amount of penalties in € ¹⁸
2016	8	34	~3,100,000
2017	13	57	~36,950,000
2018	14	41	~4,200,000
2019	11	43	~4,155,000
2020	13	57	~1,100,986
2021	12	61	~38,784,536
2022	9	38	~97,468,422

¹⁸ Those amounts are mostly made up of high cumulative sanctions issued by one or two NCAs, as follows:

^{- 2016: 2,700,000 € (}FR);

^{- 2017: 35,230,000 € (}FR);

^{- 2018: 1,828,000 € (}IT), 958,488 € (SE);

^{- 2019: 3,120,000 € (}FR);

^{- 2021: 37,120,000 € (}FR); 666,800 € (LU);

^{- 2022: 95,570,000 € (}FR); 926,016 € (SE).



17. As in most of the previous reporting periods (2016-2019 and 2021), in 2022 the total amount of penalties issued was mainly made of high single sanctions. While subtracting from the amount of penalties issued in 2016-2019 and in 2021 the highest single sanctions issued in that period, one may notice a very low amount of penalties issued (especially if compared to the total of ~10,1 trillion Euro of the total assets of UCITS domiciled in Europe¹⁹), as well as a declining trend in the amount of sanctions issued since 2017.

Table 3: global overview of the financial amount of penalties issued under the UCITS in 2016-2022 subtracting the highest single penalties²⁰

	Total amount of penalties in € A	Highest single penalty(ies) in € B	(A-B) (amounts in €)
2016	~3,100,000	~2,700,000	~400,000
2017	~36,950,000	~35,230,000	~1,720,000
2018	~4,200,000	~2,786,488	~1,413,512
2019	~4,155,000	~3,120,000	~1,035,000
2020	~1,100,986	-	~1,100,986
2021	~38,784,536	~37,786,800	~997,736
2022	~97,468,422	~96,496,016	~972,406

Table 4: overview of penalties issued under the UCITS Directive in 2016-2022 by NCAs in relevant Member States ranked by total amount of financial penalties²¹

Member State	Number of penalties	Total amount of financial penalties (EUR million)	Total net assets of UCITS (Q4 2022) (EUR million) ²²
France	20	174.15	836,188
Italy	5	2.32	228,338.1
Sweden	2	1.88	470,249.1
Luxembourg	40	1.44	4,077,723
Spain	16	1.04	288,674
Czech Republic	17	0.64	18,777.4

¹⁹ Source: EFAMA report available at <u>230228 EFAMA Quarterly Statistical Release Q4 2022.pdf</u>. For Estonia, Latvia and Lithuania, which are not included in the EFAMA report, ECB data as of 31/12/2022 was used instead. Data for Iceland was not available.

²⁰ See footnote 18.

²¹ The financial amount of penalties that can be issued by an NCA is regulated under national law and not harmonised at EU level.

²² See footnote 19.



Member State	Number of penalties	Total amount of financial penalties (EUR million)	Total net assets of UCITS (Q4 2022) (EUR million) ²³
Malta	1	0.61	2,756.5
Belgium	5	0.58	181,337.8
Portugal	9	0.51	16,325.5
Ireland	2	0.50	2,814,091
Bulgaria	75	0.45	1,158.6
Croatia	12	0.44	2,165.2
Greece	8	0.24	8,159.8
Hungary	41	0.22	1,252.1
Poland	4	0.21	20,474.9
Austria	24	0.18	90,757.6
Lithuania	2	0.14	28.0
Slovenia	4	0.10	3,934.5
Romania	36	0.09	3,015.2
Liechtenstein	8	0.01	32,925.6
Cyprus	-	-	450
Denmark	-	-	157,399.8
Estonia	-	-	60
Finland	-	-	118,210.4
Germany	-	-	451,950
Latvia	-	-	192.0
Netherlands	-	-	70,894.2
Slovakia	-	-	5,994.2
Norway	-	-	181,095
Iceland	-	-	N.A.
Total	331	185.74	10,084,577

18. During the period 2016-2022, no penalties were issued under the UCITS Directive in the following Member States:

²³ See previous footnote.



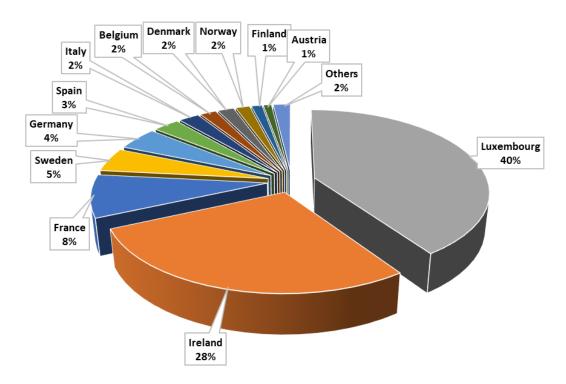
Table 5: Member States where no penalties were issued in 2016-2022

Member States where no penalties were issued	
2016-2022	Cyprus, Denmark*, Estonia*, Finland*, Germany*, Latvia*, Netherlands, Slovakia, Norway*, Iceland*

^{*} Members States where no penalties were issued under the AIFMD either during the reporting period 2013-2022

19. In order to put the data gathered into context, the below charts provide an overview of the proportion of the net assets of the EU UCITS industry per Member State (Chart 1), the proportion of the total amount of financial penalties issued under the UCITS Directive in 2016-2022 per Member State (Chart 2), as well as a combined representation of these data (Chart 3).

Chart 1: Net assets of the EU UCITS industry (Q4 2022) by country of domiciliation²⁴



17

²⁴ See footnote 19.



Chart 2: Amount of financial penalties issued under the UCITS Directive by Member State 2016-2022

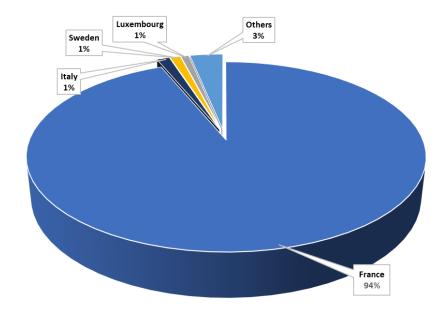
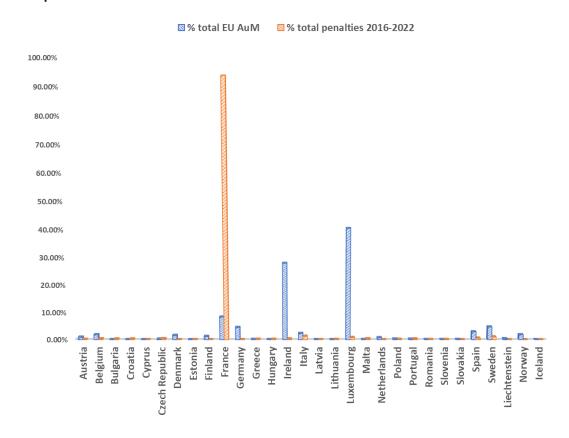


Chart 3: % net assets of the EU UCITS industry (Q4 2022) by country of domiciliation²⁵ vs. % of total amount of financial penalties issued under the UCITS Directive in 2016-2022 per Member State



²⁵ See previous footnote.



6.2 Observations on measures

20. The below tables provide an overview of aggregated figures on measures issued under the UCITS Directive during the reporting periods 2016-2022:

Table 6: global overview of measures issued by NCAs under the UCITS Directive in 2016-2022

	Number of NCAs which issued measures	Total number of measures
2016	6	25
2017	9	22
2018	7	19
2019	9	19
2020	11	43
2021	8	64
2022	7	18

Table 7: overview of measures issued under the UCITS Directive in 2016-2022 by NCAs in relevant Member States ranked by number of measures²⁶

Member State	Number of measures
Liechtenstein	45
Croatia	32
Romania	28
Hungary	20
Slovenia	16
Denmark	15
Lithuania	11
France	10
Belgium	5
Luxembourg	5

²⁶ Member States whose NCAs have not imposed measures during the period 2016-2022 are not reflected in this table.



Member State	Number of measures
Malta	4
Netherlands	4
Iceland	4
Austria	3
Greece	2
Italy	1
Portugal	1
Poland	1
Germany	1
Czech Republic	1
Sweden	1
Total	210

21. During the period 2016-2022, no measures were issued under the UCITS Directive in the following Member States:

Table 8: Member States where no measures were issued in 2016-2022

Member States where no measures were issued		
2016-2022	Bulgaria*, Cyprus, Estonia*, Finland, Ireland*, Latvia*, Slovakia*, Spain*, Norway	

Members States where no measures were issued under the AIFMD either during the reporting period 2013-2022

6.3 Concluding observations

- 22. ESMA acknowledges that the issue at hand can be complex and multifaceted and that no automatic parallelism should be drawn between the number/amount of sanctions (penalties and measures) issued by an NCA and the quality of their supervisory activity. Notwithstanding this, ESMA considers the above data as useful information to prompt discussions with NCAs on the use of sanctioning measures.
- 23. As highlighted in previous occasions²⁷, ESMA acknowledges many NCAs' general preference to use escalated supervisory measures instead of taking enforcement measures (in particular, penalties). In this context, ESMA reiterates the importance

²⁷ See, *inter alia*, the Final Report on the 2022 CSA on valuation (ESMA34-45-1802), available at <u>ESMA34-45-1802 2022 CSA on Asset Valuation - Final Report.pdf (europa.eu)</u>.



of using the full range of the supervisory and enforcement toolkit they have been provided with under the UCITS Directive. This is particularly important in light of the requirement under the UCITS framework for Member States to ensure the existence of sanctions that are "effective, proportionate and dissuasive". ²⁸ Against this background, ESMA would like to encourage NCAs to consider the use of sanctions in case of significant regulatory breaches.

24. Work will continue in the future (including by issuing the relevant annual report on sanctions) to promote further convergence in the use of sanctioning powers by NCAs across the EU.

²⁸ See Article 99c(1) of the UCITS Directive.